
Colour the shapes that have symmetry.

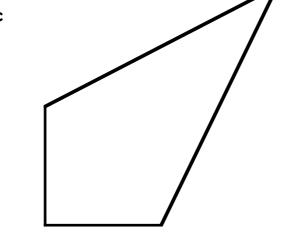
а

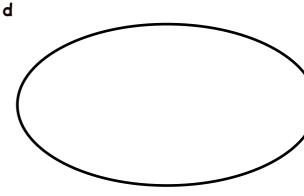


Ь

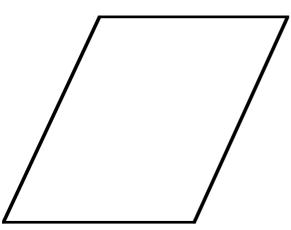


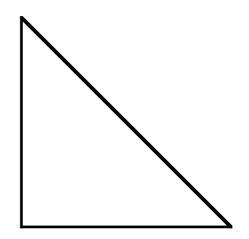
C





e



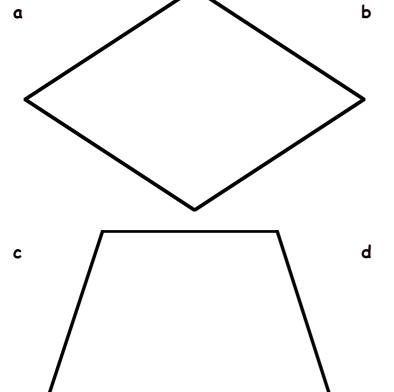



- 2. **Show** your coloured shapes to the teacher.
- 3. Cut out and fold each shape to see if you were correct.

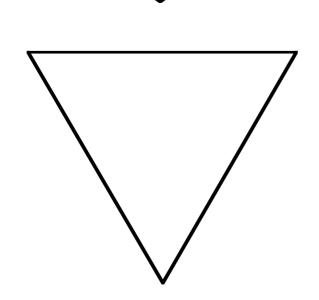
Show this to your teacher, then go to page 22 question 1


Cut these shapes out. Fold and say how many lines of symmetry each has.











Show this to your teacher, then go to page 23 question 3

e

f